EHS35

Talk and receive calls everywhere

The new and advanced Yealink Headset Adapter EHS35 provides a technical interface between your Yealink IP phones (T3X series) and a compatible Yealink wireless headset (WH62/WH63).



The unit is easy to install, simply link EHS35 to the RJ9 (4P4C) headset port of the phone. Its plug-and-play effectively gives you the ability to remotely control your Yealink phone calls, including answering, rejecting, holding, muting, hanging up, switching between multiple calls, and adjusting the volume.

Key Features and Benefits

- Support Yealink wireless headset (WH62/WH63) only
- Control phone through wireless headset
- Plug and play
- Easy to use

Specifications

Specifications	Description
Main Features	 Compatible with Yealink wireless headsets (WH62/WH63) Plug and play Incoming calls are signalled in the headset earpiece Remote control feature: Answer calls Reject calls Hang up calls Switch between multiple calls Hold Mute Adjust the volume
Physical Features	 1 x RJ9 (4P4C) headset jack 1 x Micro USB port for Yealink wireless headset

Package Features	 Package content: EHS35 Qty/CTN: 100 PCS N.W/CTN: 2.14 kg G.W/CTN: 2.74 kg Giftbox Size: 174 mm x 180 mm x 63 mm Carton Meas: 375 mm x 336 mm x 187 mm
------------------	---

Connection

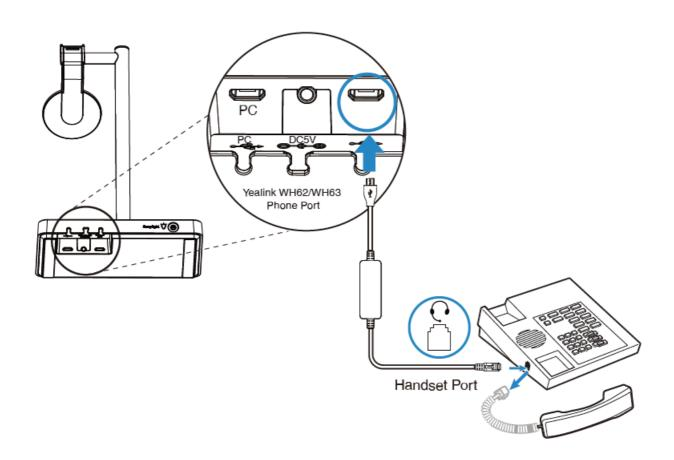
The following figure shows the connection between the IP phone and the Yealink wireless headset WH62/WH63.

$\textbf{i)} \, \textbf{NOTE}$

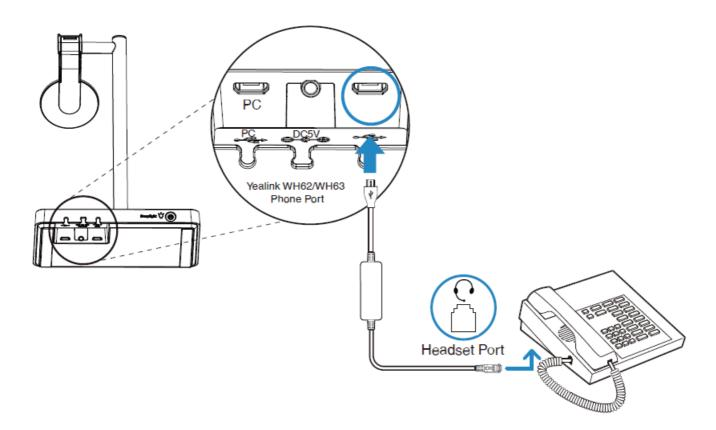
The WH62/WH63 headset version must be 104.434.0.15 or later. You can check out the headset version via Yealink USB Connect (PC)

Download: https://www.yealink.com/product/yuc.

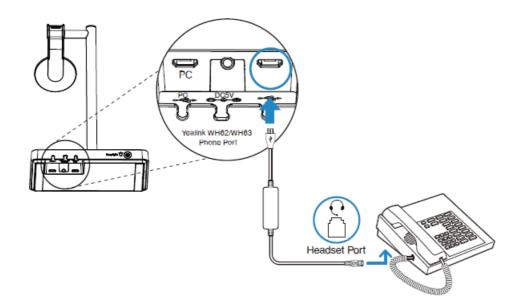
• Mitel & Unify Phone



• Avaya/Poly/GS/Fanvil/Snom IP Phone



• Yealink IP Phone



For more information, please refer to EHS35/EHS60/EHS61 Wireless Headset Adapter Guide. Click Here to go to the product introduction on the Yealink official website.